## PHI 2.9<sup>™</sup> BATTERY



CHEMISTRY	Lithium Ferro Phosphate (LFP) The safest Lithium Ion chemistry available No cobalt or risk of thermal runaway
OCPD	Built-in accessible 80 Amp DC breaker On/Off switch
BMS	Built-in Battery Management System
COMPATIBILITY	Compatible with all industry standard inverters and charge controllers Battery bank-to-inverter output sizing must adhere to a 2:1 ratio: $battery \ quantity = \frac{inverter \ kW_{AC} \ rating \div inverter \ efficiency}{battery \ MAX \ Continuous \ Discharge \ Rate \ (kW_{DC})}$
MAINTENANCE	Maintenance-free No ventilation, cooling or thermal regulation required

PHI 2.9 ™	24V	48V	
DC Voltages - Nominal	25.6 VDC	51.2 VDC	
Amp-Hours	115 Ah	57 Ah	
Rated kWh Capacity	2.9 kWh DC @ 100% DOD 2.32 kWh DC @ 80% DOD	2.9 kWh DC @ 100% DOD 2.32 kWh DC @ 80% DOD	
MAX Discharge Rate (10 minutes)	60 Amps DC (1.53 kW DC)	60 Amps DC (3.07 kW DC)	
MAX Continuous Discharge Rate	45 Amps DC ( <b>1.15 kW DC</b> )	28.5 Amps DC (1.45 kW DC)	
MAX Continuous Charge Rate	45 Amps DC (1.15 kW DC)	28.5 Amps DC (1.45 kW DC)	
DC Voltage Range <sup>1</sup>	24 VDC to 28 VDC	48 VDC to 56 VDC	
Depth of Discharge <sup>1</sup>	up to 100%		
Operating Efficiency	98%		
Charging Temperature <sup>1</sup>	32° to 120° F (0° to 49° C)		
Operating Temperature <sup>1</sup>	-4° to 140° F (-20° to 60° C)		
Storage Temperature	6 months: 14° to 77° F (-10° to 25° C) 3 months: -4° to 113° F (-20° to 45° C)		
Self-Discharge Rate	< 1% per month		
Cycle Life	10,000+ cycles (@ 80% DOD)		
Memory Effect	None		
Warranty	10 Years or 10,000 cycles (@ 80% DOD)		
Weight	61.06 lbs. (27.7 kg)		
Dimensions (W x H x D)	11.25 x 11 x 9.5 in. (12.75" H w/terminals) / 0.68 ft <sup>3</sup> (28.6 x 27.9 x 24.1 cm / 0.019 m <sup>3</sup> )		

1. Max operating ranges. Refer to Warranty for recommended conditions.

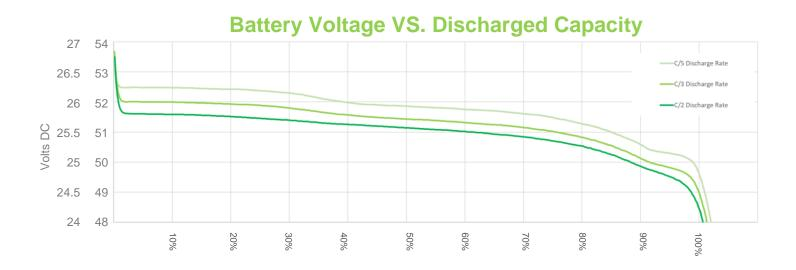
• All specifications listed are typical/nominal and subject to change without notice.

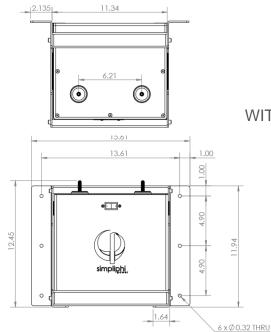
• UN 3480, Lithium ion batteries, 9, II

• UL, CE, UN/DOT and RoHS compliant components

• Designed and manufactured in California, USA

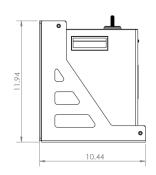







## PHI 2.9™ BATTERY

## WITH WALL MOUNT BRACKET





Terminals	3/8 IN	10 MM				
Battery Cables	6 AWG MINIMUM					
See Installation Manual for detailed wiring instructions.						

## **Short Circuit Current**

Absolute discharge rate limits:					
Based on	Amps DC				
internal battery impedance	~2,000 A				
battery management system	~200 A				
built-in circuit breaker	80 A (continuous) 200 A (1 second) 400 A (100 microseconds) 550 A (10 microseconds)				

All PHI batteries monitor internal temperatures. Operating within the specified and warrantied parameters ensures these temperatures are not exceeded and the battery is not adversely stressed. When critical temperatures are exceeded, the BMS will disconnect the battery from the DC Bus at indeterminate times and without notice/warning. Repeated exposure to these extremes adversely affects the health of the battery and voids the Warranty.

PHI 2.9 ™	24V	48V
Bulk & Absorb Charge	27.2 VDC	54.4 VDC
Absorb Time	1 HR	1 HR
Charge Controller Float Charge	27 VDC	54 VDC
Inverter Charging	2 STAGE NO FLOAT	
Equalization Charge	NONE	
Temperature Compensation	NONE	

Refer to the Integration Guide section of SimpliPhi's <u>Product Documentation</u> web page for inverter and/or charge controller specific settings. Must be followed to maintain PHI Warranty.

